

An International Peer-Reviewed Journal Vol-1, Issue-1, 2019 www.ijraest.com ISSN: 2582-029X

SPEECH AUGMENTATION PRACTICES AVAILING WIENER FILTER AND SUBSPACE FILTER

B.Bhiksham

Assistant Professor

Department of ECE,DVR &HS MIC College of Technology
Kanchikacherla,Andhra Pradesh, India

Abstract:

In the speech improvement methodology by mistreatment the Wiener filter and mathematical space filter. Because of uses blessings in a reduction in noise with the mathematical space speech improvement technology and stable characteristics of the Wiener filter. These projected enhancements of speech methodology feature a higher performance. It is removed coloured noise from creaking speech signal. The projected improvement of the multi-channel speech signal is acquired an improved speech recovery result as compared to the tradition multichannel wiener filter and therefore the mathematical space filter.

Keywords: Enhancement speech; wiener filter; subspace filter

I. Introduction

Speech is the most vital issue of communication for the human. Speech is outlined could also be delivering thoughts and concepts with the assistance of vocal sound. Speech captured by microphones within the hearing aids square measure continually corrupted by additive noise . Speech needs to be clean off irrelevant contents. However, removed the irrelevant information. The object of this paper is to the improvement of the speech quality signal.

Enhancement of speech has been studied of the many application like auditory communication, the transmitted speech signal and voice management. Noise is everyplace around most of the places we tend to feel is silent can have noise floor well below the complete scale level.

During the oral communication on portable between the person A and person B then this oral communication is meaning speech oral communication.

This paper can take away the additive noise from the signal recorded and to up the speech quality, improving speech intelligibility and speech recognition rates .

II. Classification Of Speech Enhancement Technique



An International Peer-Reviewed Journal Vol-1, Issue-1, 2019 www.ijraest.com ISSN: 2582-029X

There square measure such a lot of completely different strategies used for speech improvement a number of them square measure as follows. They can be divided into 2 basic classes as Single Channel Enhancing Techniques and Multi-Channel Enhancing Techniques. Single Channel Enhancement Techniques:

This technique could be common for real-time applications like mobile communication, hearing aids etc. as generally there is no second channel present. This methodology provides the restricted performance because it improves the standard of creaking signal at the price of some comprehensibility. Also as compared to the multichannel system this technique is less complicated and price effective. Generally, this technique uses completely different statistics of speech and unwanted noise.

Spectral Subtraction Method:

It is one in every one of the fundamental strategies used for speech improvement. In the spectral subtraction, it's assumed that a symptom is made by 2 additive elements. The speech contains noise can be expressed as

Y(t) = S(t) + d(t)(1)

The ascertained signal is split into overlapping frames mistreatment the applying of a window operate and enforced within the short-time Fourier remodel (STFT) magnitude domain.

Also within the frequency domain, this could be depicted as

 $Y(\omega)=S(\omega)+D(\omega)$

The reverse short-time Fourier remodel is performed to remodel the signals into a time domain.

Additionally, the strategy obliges a VAD which will not work extraordinarily well beneath low SNR.

Spectral Subtraction with over subtraction Model: (SSOM)

In order to return down with the musical noise result, SSOM procedure was introduced. The perception of musical noise is reduced mistreatment this. This methodology will the subtraction of associate degree overestimate of the noise power spectrum and presents the resultant spectral elements from going below a planned minimum spectral floor worth.

Non-Linear Spectral Subtraction: (NSS):

This methodology is predicated on combination of the 2 concepts initial one is that the use of AN extended noise ANd an over subtraction model and second is Non-linear implementation of the subtraction method, considering that the subtraction method should depend upon the SNR of the frame, to travel to use less subtraction with high SNRs and contrariwise.

Multi-Channel Enhancement Techniques:

The systems that square measure of this type square measure a lot of advanced ones as compared to single channel systems. This system takes advantage of obtainable multiple signal inputs to the system and uses noise reference in accommodative noise cancellation device. These systems will do higher for non-stationary noises than single-channel systems



An International Peer-Reviewed Journal Vol-1, Issue-1, 2019 www.ijraest.com ISSN: 2582-029X

by considering the spacial properties of the noise supply and also the signal, conjointly limitations inherent to single channel systems.

Adaptive Noise Cancellation:

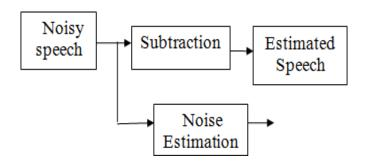
This methodology is one amongst the powerful speech sweetening techniques. Which is predicated on the auxiliary channels handiness, which is known as a reference path, where a correlated sample or reference of the contaminating noise is present. Following an adaptive algorithm, this reference input will be filtered in order to subtract the output of this filtering process which is in the main path, where noisy speech is present. The accommodative noise cancellation (ANC) cancels the first unwanted noise r(n) with is facilitate of introducing a cancelling anti-noise of equal amplitude however opposite part by employing a reference signal.

Multisensor Beamforming:

In beamforming, the arrangements of 2 or a lot of microphones square measure in AN array of some geometric form. Then a beamformer is employed to filter the sensing element outputs and amplifies or attenuates the signals looking on their direction of arrival (DOA). The hidden plan of this methodology is predicated on the belief that the contribution of the reflexions is little, and also the direction of arrival of the required signal is understood. Then, from the right alignment of the part operate gift in every sensing element, enhancement of the desired signal can be done by rejecting all the noisy components not aligned in phase.

III. Estimation Based Filtering Techniques

The simplest variety of speech sweetening primitive is that the noise reduction from the howling speech and is applicable for the single channel based mostly speech applications. In this variety of speech sweetening techniques, algorithms square measure either/combined supported the model of howling speech or/and sensory activity model of speech



using the masking threshold. The generalized diagram of single-channel sweetening technique is shown in Fig.1.

Fig. 1: Single channel enhancement technique

One of the first papers in speech sweetening considers the matter of estimation of speech parameters from the speech that has been degraded by additive ground noise. In this work, they propose the 2 suboptimal procedures that have linear repetitious implementations so as



An International Peer-Reviewed Journal Vol-1, Issue-1, 2019 www.ijraest.com ISSN: 2582-029X

to suppress the non-linear impact on the speech parameters because of ground noise. In another similar drawback of enhancing the speech in presence of additive acoustic noise, spectral decomposition of the frame of noisy speech was adopted. The attenuation of explicit spectral element decided primarily based on what quantity the measured speech and noise power exceed AN estimation of ground noise leading importance of proper choice of the suppression or subtraction factors. The short-time spectral amplitude (STSA) was wont to model the speech and noise spectral parts in. The constant estimation techniques, where parameters of the underlying model, consist of the small set of parameters, is determined and then the numerical process is used to modify the parameters, can be contrasted by the non-parametric methodology which may be used as in wherever no model is assumed and uses non-parametric spectrum estimation techniques.

Various speech sweetening techniques are thought of here like spectral subtraction, spectral over subtraction with use of a spectral floor, spectral subtraction with residual noise removal and time and frequency domain adaptive MMSE filtering. The speech signal sued here for recognition experimentation was a typical sentence with additive usually distributed racket distortion. The single channel speech sweetening formula at terribly low SNR has been given during which uses masking properties of the human sensory system. This formula is that the subtractive kind in its nature and subtraction parameter is customized as per the degree of a rough estimate of the ground noise and also the additional musical residual noise and therefore creating this formula adaptable to noise gift in each frame of speech. In another fascinating analysis, the speech was increased from noise together with secret writing mistreatment distinct wave packet rework decomposition. Two stages of the subtractive-type formula used, once estimating noise and subtracting it from strident speech to possess rough estimate of speech; later, this estimate is any wont to determine the time-frequency masking threshold presumptuous high-energy frames of speech can partly mask the input noise and thus reducing the necessity for a powerful sweetening method. Each of those work used Noisex-92 information to judge the performance of their planned algorithms. In one more similar work, the noise autocorrelation operate is calculable throughout non-speech activity periods and it's utilized in deciding the masking threshold for the speech sweetening. Here, author conjointly uses frequency to Eigen-domain transformation to produce the boundary estimate of residual noise to be introduced within the speech. It is believed that the time distribution of speech samples is way higher sculptured by a Laplacian or a Gamma density operates instead of a mathematician density function. The same is valid for brief time DFT domain, typically, frame size but 100ms. Optimal estimators for speech sweetening within the distinct Fourier rework (DFT) domain is employed for estimating advanced DFT coefficients within the MMSE sense once the clean speech DFT coefficients are Gamma distributed and also the DFT coefficients of the noise square measure mathematician or Marquis de Laplace distributed. When the noise model may be a Laplacian density, this expert outperforms different estimators within the sense it shows less annoying random



An International Peer-Reviewed Journal Vol-1, Issue-1, 2019 www.ijraest.com ISSN: 2582-029X

fluctuations within the residual noise than for a Gaussian density noise. In, adjustive estimation of non-stationary noise gift within the speech has been given.

IV.Speech Quality Measurements

This paperwork focuses solely on objective speech quality measurements as a result of the subjective measurements square measure time overwhelming and expensive. In trade, it's terribly essential to fulfilling computer code deadlines typically. Hence it might be handy to objectively take a look at the software's performance. A combination of Itakura-Saito scheme mentioned it is used.

Objective Speech Quality:

Objective speech quality measures square measure typically calculated from the first artless speech and also the distorted speech mistreatment some mathematical formula. It doesn't need human listeners and is less expensive and less time-consuming. Often, objective measures square measure wont to get a rough estimate of the standard. These estimates are then used iteratively to "screen" subjective quality test conditions so that only the minimum necessary conditions need to be tested subjectively. Many sensible estimators of subjective quality are developed, however, we tend to still ought to appraise subjective quality at some purpose since there square measure still things wherever estimations fail. Some objective quality measures square measure extremely correlative with subjectively perceived quality, while others are more correlated with subjective intelligibility. In this section, we are going to describe a number of samples of usually used objective quality measures.

It doesn't need human listeners, then is a smaller amount expensive and fewer time-overwhelming.

Subjective Speech Quality:

Subjective quality measures square measure measures supported the subjective opinion of a panel of listeners on the standard of the speech sample. Utilitarian lives end up in a measure of speech quality on a uni-dimensional scale, i.e., a numerical worth that rate the standard of speech. This numerical worth will be wont to compare the speech quality ensuing from variable conditions, e.g., secret writing algorithms, noise levels, etc. On the opposite hand, analytical measures attempt to characterize the perceived speech quality on a multidimensional scale, e.g., rough or swish, bright or muffled. The results of this life provide worth for every of the size, indicating however the hearer perceived the standard on every scale, e.g., how rough or how smooth the listener-perceived the test speech sample. Subjective quality measures square measure supported comparison of original and processed speech knowledge by a hearer or a panel of listeners. Subjective quality will be classified into utilitarian and analytical measures.

V.Result



An International Peer-Reviewed Journal www.ijraest.com

Vol-1, Issue-1, 2019 ISSN: 2582-029X

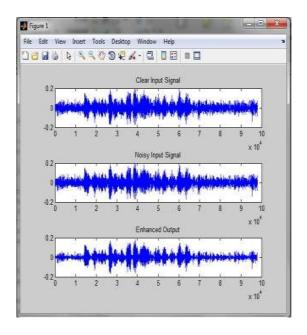
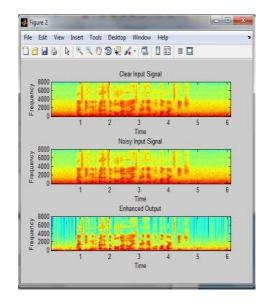


Fig. 5.1: fig1. Amplitude Vs Time waveform and fig2. Shows frequency versus time. In fig.1 shows that



the plot of three different signals. First is obvious i/p signal, second is abuzz i/p signal, and third is improvement o/p signal, wherever noise is scaled back from the input to envision the enhance o/p.



An International Peer-Reviewed Journal www.ijraest.com

Vol-1, Issue-1, 2019 ISSN: 2582-029X

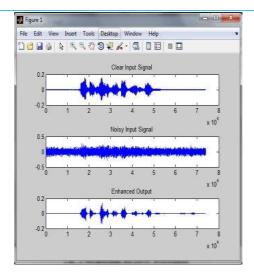
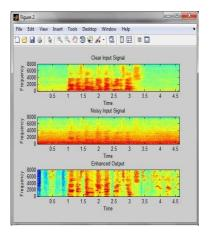


Fig. 5.3: Fig1. Amplitude Vs Time Waveform And Fig2. Shows Frequency Versus Time. In Fig.1 Shows That Plot Of 3 completely different Signal.

First is obvious I/P Signal, Second Is howling I/P Signal, And Third Is sweetening O/P Signal, wherever Noise Is scale back From The sign to ascertain The Enhance O/P.



VI.Conclusion

Various speech improvement approaches Han been approached during this paper. In this paperwork concentrate on the up the standard of the speech signal and up the intelligibility and speech recognition rates.



An International Peer-Reviewed Journal Vol-1, Issue-1, 2019 www.ijraest.com ISSN: 2582-029X

Reference:

- P. Vary and R. Martin, Digital Speech Transmission: Enhancement, Coding and Error Concealment. Chichester, U.K.: Wiley, 2006.
- Speech Enhancement: A Signal Subspace Perspective by Jacob Benesty ,Jesper Rindom Jensen , Mads Graesboll Christensen ISBN-10: 0128001399
- A. Nehorai and B. Porat, "Adaptive comb filtering for harmonic signal enhancement," IEEE Transactions on Acoustics Speech and Signal Processing, vol. 34, pp.1124-1138, OCT 1986
- Modeling, Estimation and Optimal Filtering in Signal Processing by Mohamed Najim First published:1 January 2008 Print ISBN:9781848210226 |Online ISBN:9780470611104
- Speech Enhancement: A Signal Subspace Perspective 1st Edition, Kindle Editio by Jacob Benesty, Jesper Rindom Jensen, Mads Graesboll Christensen, Jingdong Chen ASIN: B00HR7GU94